### FRONT SURFACE

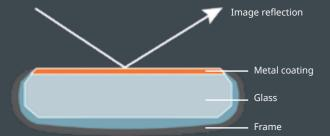
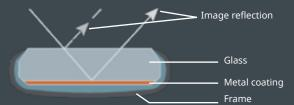


Image reflected directly on the surface of the glass, distortion-free NO DOUBLE IMAGE

#### BACK SURFACE Cross-sectional view of an aluminium mirror



Reflecting surface under the glass DOUBLE IMAGE



## The finitions of the frame also matters

### Flat and ergonomic soldering

More comfortable for the patient while retracting the cheek



#### Satined finition

Prevent light reflection in the eyes Avoid eye fatigue



www.acteongroup.com

### Optimal crimping

The frame suits the mirror No sharp edges No blood and dirt retention



Pictures: 1- Courtesy of Dr Tassery 2- Courtesy of Dr Cochet

PRODONT-HOLLIGER | A Company of ACTEON Group
La Marnasse | 63880 OLLIERGUES | FRANCE
Tel + 33 (0) 473 955 642 | Fax + 33 (0) 473 955 699
E-mail : info@prodont-holliger.fr | www.acteongroup.com

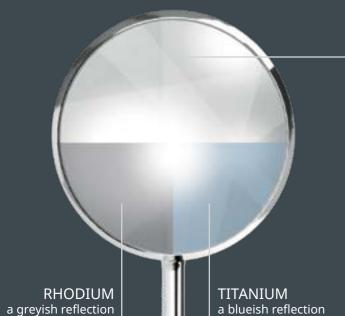


## PUREREFLECT SEE THE TRUE IMAGE

# PURE REFLECT®

TECHNOLOGY

an exclusivity of ACTEON PRODONT-HOLLIGER



## Inspired by the aerospace industry

No double image (front surface)

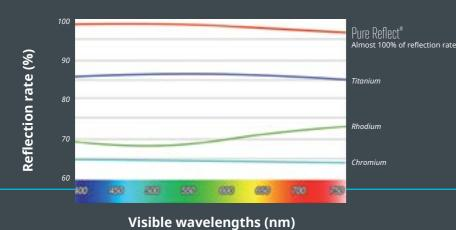


Very luminou



lo color and shape distortion
Accurate and sharp image

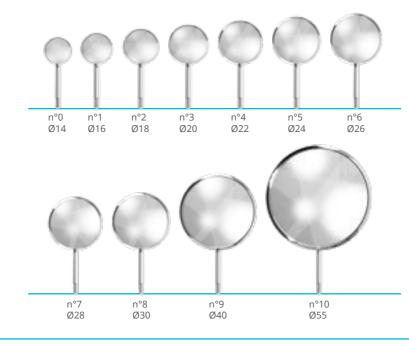
#### The authentic color reflection



# MOUTH MIRRORS

### From diagnostic to treatment, the benefit to all dental clinical acts

Visual examination is the first step to diagnostics Deserve the true color reflection for an optimal performance







Comp





Prof. H.Tassery, Marseilles

"In my everyday clinical practice, the Pure Reflect® mirror remains a valuable tool permitting the perfect vision of the shades and details of dental structures. It permits working without any fatigue, with or without visual aids such as magnifying glasses and microscopes. The Pure Reflect® mirror has become essential and has made traditional mirrors lapsed."

# PHOTOGRAPHIC MIRRORS



Prof. JF.Lasserre, Bordeaux

"The exceptional luminosity and the colored fidelity define the Pure Reflect® mirrors as indispensable tools to a qualitative intrabuccal photograph"

#### **Effective communication with patients**

Make the difference with the Pure Reflect® technology





PUKE KEFLEGT®

Hamaan

- Highlight the dental treatment and restoration to promote your practice
- Take pictures of clinical cases for books, publications and patient records

# MICROSCOPIC MIRRORS

#### The microscopic perfectly visible

- · Make the access to the apex easier
- Appreciate the accurate vision of the pulp chamber
- Save space in the oral cavity: handle instruments and micro mirrors comfortly








Visibilité optimale de l'isthme







5,6om 1,2om







#### Handle

Hold the photo mirror and retract the cheek at the same time